

OPERATIONAL REGULATIONS





SIGNAGE COMPENDIUM

Contents

<u>DOME</u>	4
External	
EXHIBITION HALLS	7
External Internal North Pod South Pod Halls 5 & 6	
CHARLES MOSES STADIUM	18
External Internal	
PAVILIONS	21
Downes Falkiner Grace Mackay Munro Murchison Paddington Howie	
<u>STADIUM</u>	26
External Vom 3 Tunnel Scoreboard	31 33
Internal Sydney Royal Stand Foyers Skydeck Charley Room Change Room 1 Change Room 2	35 36 38 40 41
Stadium Ticket Box	42
<u>PRECINCT</u>	46
External	
DIGITAL SIGNAGE	50
SIGNAGE REQUIREMENTS	63



DOME





SIGNAGE COMPENDIUM DOME

EXTERNAL

Dome Entrance Foyer



LARGE BANNER			
MATERIAL	WIDTH	HEIGHT	QTY
PVC	12400mm	5150mm	1

SMALL BANNER			
MATERIAL	WIDTH	HEIGHT	QTY
PVC	7500mm	4500mm	1

INSTALLATION: Catenary Wire installation. Refer to rigging company for engineering.

EXTERNAL

Wall Banner



WALL BANNER	
MATERIAL	PVC
WIDTH	5070mm
HEIGHT	3550mm
QTY	6

INSTALLATION: Top: Eyelets

Bottom: Rope edge



SIGNAGE COMPENDIUM DOME

EXTERNAL

Dome Entrance Foyer



WINDOW DECALS	
MATERIAL	Decal
WIDTH	1 - 6 – 2130mm
HEIGHT	1, 4 – 1080mm 2, 3 – 1130mm 5 – 1110mm 6 – 1490mm



SIGNAGE COMPENDIUM DOME


EXTERNAL

Dome Entrance Foyer



WINDOW DECALS	
MATERIAL	Decal
WIDTH	1, 2, 3 – 1050mm 4, 5, 6 – 650mm
HEIGHT	1, 6 – 1110mm 2, 5 – 1140mm 3, 4 – 650mm







EXTERNAL

Dome Entrance Foyer



SPECIFICATIONS	
MATERIAL	PVC
WIDTH	9630mm
HEIGHT	3600mm
QTY	2 (per hall)

INSTALLATION: All sides: Eyelets

EXTERNAL

External Foyer Wall



SPECIFICATIONS	
MATERIAL	PVC
WIDTH	2300mm
HEIGHT	2300mm
QTY	2 (per hall)



Side Triangle



SPECIFICA	ATIONS			
MATERIAL	SIDE 1	SIDE 2	SIDE 3	QTY
PVC	12150mm	10030mm	6750mm	2 (per hall)

SQUARED OFF CORNERS		
SIDE 1-2	SIDE 1-3	QTY
120mm (W)	250mm (W)	2

INSTALLATION: All sides: PVC Banner, Eyelets All Sides

EXTERNAL

Side Triangle



SPECIFICATIONS	
MATERIAL	PVC
SIDE 1	8100mm
SIDE 2	8100mm
SIDE 3	4000mm
QTY	2 (per hall)

INSTALLATION: All sides: Eyelets



INTERNAL

Internal Pod Signage (Hall 2 - 4)



NORTH PODS LEVEL 2 INTERNAL WINDOWS LHS & RHS		
TOP HALF	W 1650 x H 950mm	
BOTTOM HALF	W 1650 x H 1130mm	
MATERIAL	Banner/Corflute/Decal	

INTERNAL

North Pod – Level 2 Front Window



NORTH POD LEVEL 2 FRONT WINDOW	
TOP HALF	W 2200 x H 1100mm
BOTTOM HALF	W 2200 x H 1100mm
MATERIAL	Banner/Corflute/Decal



INTERNAL North Pod Foyer



DOORS X 2	
WIDTH	4800mm
HEIGHT	560mm

SIDE OF WALL FOYER	
WIDTH	2400mm
HEIGHT	1200mm

INTERNAL South Pods – Level 2



SOUTH PODS LEVEL 2 INTERNAL WINDOWS LHS & RHS	
TOP HALF	W 1650 x H 950mm
BOTTOM HALF	W 1650 x H 1130mm
MATERIAL	Banner/Corflute/Decal



INTERNAL

South Pod – Level 2 Front Window



SOUTH POD LEVEL 2 FRONT WINDOW	
TOP HALF	W 2200 x H 1100mm
BOTTOM HALF	W 2200 x H 1100mm
MATERIAL	Banner/Corflute/Decal



EXTERNAL

Hall 5A Main Entry Foyer - Right Hand Side



HALL 5A MAIN E	NTRY FOYER
RIGHT HAND SIDE	

DIMENSIONS W 20070 x H 1300mm

MATERIAL PVC Track Mounted

INSTALLATION: Sail track on top deck and eyelets on the bottom.

LOCATION: Corner of Grand Pde &

Showground Rd existing Southee Complex

Entry point

EXTERNAL

Hall 5A Main Entry Foyer - Left Hand Side



HALL 5A MAIN ENTRY FOYER LEFT HAND SIDE

DIMENSIONS W 15500 x H 1300mm

MATERIAL PVC Track Mounted

INSTALLATION: Sail track on top deck and eyelets on the bottom.

LOCATION: Corner of Grand Pde &

Showground Rd existing Southee Complex

Entry point



EXTERNAL

Hall 5A Main Entry Foyer - Doors



HALL 5A MAIN ENTRY FOYER DOORS	
DIMENSIONS	A - W 240 x H 3100mm B - W 2070 x H 450mm C - W 910 x H 2470mm
MATERIAL	Decal

EXTERNAL

Hall 5A Function Room 3 Entry



HALL 5A FUNCTION ROOM 3	ENTRY
SHOWGROUND RD	

DIMENSIONS	5820 X 4000 x 2100mm
MATERIAL	PVC Corner Eyelets

LOCATION: Showground Rd – Outside

Southee 3



EXTERNAL

Hall 5A Main Entry Point



ABOVE MAIN ENTRY DOORS	
DIMENSIONS	W 10600 x H 2300mm
MATERIAL	PVC Cable Ties to

INSTALLATION: Roof access ticket is required to install this signage. Please speak to your event representative for further information

LOCATION: Corner of Grand Pde & Showground Rd existing Southee Complex Entry point

EXTERNAL

Halls 5 & 6 - Riverina Ave



HALLS 5 & 6 - RIVERINA AVE ENTRY DOORS DIMENSIONS W 1160 x 2650mm MATERIAL Decals

LOCATION: Riverina Side of Halls 5 & 6 (Above Entry Doors)

Halls 5 & 6 - Window Banners



HALLS 5 & 6 – RIVERINA AVE ENTRY DOORS	
DIMENSIONS	W 7340 x 2735mm
MATERIAL	Fabric Stretch, with silicon edge Existing frame is in place



EXTERNAL

Halls 5 & 6 - Riverina Ave



HALLS 5 & 6 – RIVERINA AVE BANNER LOCATION	
DIMENSIONS	W 4800 x H 9000mm Top Width 4000mm
MATERIAL	PVC / Mesh Banner with eyelets

LOCATION: Riverina Side of Halls 5 & 6 (2 Banner Points)

INTERNAL Halls 5A Foyer



HALLS 5A Foyer SIDE WALLS OF FOYER	
DIMENSIONS	H 2500 X H 6000 (to 3phase outlet)
MATERIAL	PVC Banner

LOCATION: Entry way of Hall 5A Foyer



INTERNAL Hall 5A Foyer



HALL 5A FOYER ABOVE ENTRY DOORS TO HALL 5A

DIMENSIONS H 720 X W 4100

MATERIAL 3mm Corflute

LOCATION: Above entry doors in Hall 5A foyer entering Hall 5A

INTERNAL

Halls 5 & 6 – Rigging Opportunities



HALLS 5 & 6 – RIVERINA AVE 2 BANNER POINTS

Custom Rigging Internal

Example only

LOCATION: Custom Rigging Internal – Example only







SIGNAGE COMPENDIUM CHARLES MOSES STADIUM

EXTERNAL

Charles Moses Entry Square



SPECIFICATIONS	
MATERIAL	PVC
WIDTH	2200mm
HEIGHT	2200mm
QTY	1

INSTALLATION: All sides: Eyelets

EXTERNAL

Charles Moses Entry Banner



SPECIFICATIONS	
MATERIAL	PVC
WIDTH	6600mm
HEIGHT	2000mm
QTY	1

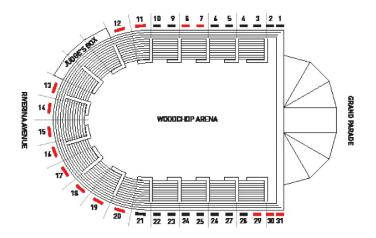


SIGNAGE COMPENDIUM CHARLES MOSES STADIUM

INSTALLATION: All sides: Eyelets

INTERNAL

Gantry Signage



Gantry Signage Internal LHS



Gantry Signage Internal LHS



SITES	
SITE 1	2.53m x 1.8m
SITE 2	2.44m x 1.8m
SITE 3	3.87m x 1.8m
SITE 4	3.87m x 1.8m
SITE 5	3.83m x 1.8m
SITE 6	3.8m x 1.8m
SITE 7	3.85m x 1.8m
SITE 8	3.95m x 1.8m
SITE 9	3.86m x 1.8m
SITE 10	3.86m x 1.8m
SITE 11	4.95m x 1.8m
SITE 12	5.6m x 1.8m
SITE 13	5.77m x 1.8m
SITE 14	5.9m x 1.8m
SITE 15	6.01m x 1.8m
SITE 16	6.01m x 1.8m
SITE 17	5.95m x 1.8m
SITE 18	6.0m x 1.8m
SITE 19	5.98m x 1.8m
SITE 20	5.94m x 1.8m
SITE 21	4.96m x 1.8m
SITE 22	3.91m x 1.8m
SITE 23	3.81m x 1.8m
SITE 24	3.92m x 1.8m
SITE 25	3.81m x 1.8m
SITE 26	3.9m x 1.8m
SITE 27	3.86m x 1.8m
SITE 28	3.81m x 1.8m
SITE 29	3.87m x 1.8m
SITE 30	2.51m x 1.8m
SITE 31	2.48m x 1.8m







SIGNAGE COMPENDIUM PAVILIONS

EXTERNAL

Downes Pavilion



SPECIFICATIONS	
MATERIAL	PVC
WIDTH	6600mm
HEIGHT	2000mm
QTY	3

EXTERNAL

Falkiner Pavilion



SPECIFICATIONS	
MATERIAL	PVC
WIDTH	6600mm
HEIGHT	2000mm
QTY	2

INSTALLATION: All sides: Eyelets



SIGNAGE COMPENDIUM

PAVILIONS

EXTERNAL

Grace Pavilion



SPECIFICATIONS	
MATERIAL	PVC
WIDTH	6600mm
HEIGHT	2000mm
QTY	1

INSTALLATION: All sides: Eyelets

EXTERNAL

Mackay Pavilion



SPECIFICATIONS	
MATERIAL	PVC
WIDTH	6600mm
HEIGHT	2000mm
QTY	1

INSTALLATION: All sides: Eyelets



SIGNAGE COMPENDIUM PAVILIONS

EXTERNAL

Munro Pavilion



SPECIFICATIONS		
MATERIAL	PVC	
WIDTH	6600mm	
HEIGHT	2000mm	
QTY	3	

EXTERNAL

Murchison Pavilion



SPECIFICATIONS	
MATERIAL	PVC
WIDTH	6600mm
HEIGHT	2000mm
QTY	4

INSTALLATION: All sides: Rope edge



SIGNAGE COMPENDIUM PAVILIONS

EXTERNAL Paddington Pavilion



SPECIFICATIONS	
MATERIAL	PVC
WIDTH	6600mm
HEIGHT	2000mm
QTY	1

INSTALLATION: All sides: Eyelets

EXTERNAL


Howie Pavilion



SPECIFICATIONS	
MATERIAL	PVC
WIDTH	2200mm
HEIGHT	2000mm
QTY	2

INSTALLATION: All sides: Eyelets







EXTERNAL

Presidents Plaza – Entrance Canopy



SPECIFICATIONS	
MATERIAL	Breeze cloth banner or PVC Banner, keddar edge
WIDEST	8.75m
NARROWEST	3m
PERPENDICULAR	5m

INSTALLATION: Tracking & eyelets

EXTERNAL

Council/Vincent & Fairfax Stands



SPECIFICATIONS	
MATERIAL	Breeze cloth banner
WIDTH	10m
HEIGHT	3.1m

INSTALLATION: Webbing & eyelets



EXTERNAL

Upper Rafter Banner - Sinclair Stand



SPECIFICATIONS	
MATERIAL	Breeze cloth banner
WIDTH	10m
HEIGHT	3.1m

INSTALLATION: Webbing & eyelets

EXTERNAL

Martin & Angus Stand – Upper Rafter Banner



SPECIFICATIONS	
MATERIAL	Breeze cloth banner
WIDTH	10m
HEIGHT	3.2m

INSTALLATION: Webbing & eyelets



EXTERNAL

Martin & Angus Stand – Upper Rectangle. Gate B



SPECIFICATIONS	
MATERIAL	PVC banner
WIDTH	6m
HEIGHT	3m

INSTALLATION: Rope edge

EXTERNAL

Members Stand – Upper Rafter Banner



SPECIFICATIONS	
MATERIAL	Breeze cloth banner
WIDTH	10m
HEIGHT	3.1m

INSTALLATION: Webbing & eyelets



INTERNAL

Stadium Internal Fence



SPECIFICATIONS	
MATERIAL	Corflute
LENGTH	12m
HEIGHT	1.05m

NOTE: Signage can be in place with or without temporary seating.

INTERNAL

Members Stand – Upper/Tier Rectangle Banner



SPECIFICATIONS LEFT HAND SIDE	
MATERIAL	Corflute
LENGTH	20.6m
HEIGHT	0.58m

SPECIFICATIONS RIGHT HAND SIDE	
MATERIAL	Corflute
LENGTH	20.5m
HEIGHT	0.58m



INTERNAL

Sinclair Stand – Upper/Tier Rectangle Banner



SPECIFICATIONS LEFT HAND SIDE	
MATERIAL	Corflute
LENGTH	20.65m
HEIGHT	0.58m

RIGHT HAND SIDE	
MATERIAL	Corflute
LENGTH	20.45m
HEIGHT	0.58m

INTERNAL

Suttor Stand – Upper/Tier Rectangle Banner



SPECIFICATIONS LEFT HAND SIDE	
MATERIAL	Corflute
LENGTH	29.3m
HEIGHT	0.58m

RIGHT HAND SIDE	
MATERIAL	Corflute
LENGTH	18.5m
HEIGHT	0.58m

SPECIFICATIONS



INTERNAL

Vincent Fairfax Stand – Rectangle Banner



SPECIFICATIONS LEFT HAND SIDE	
MATERIAL	Corflute
LENGTH	21.5m
HEIGHT	0.58m

RIGHT HAND SIDE	
MATERIAL	Corflute
LENGTH	21.55m
HEIGHT	0.58m

SPECIFICATIONS

SPECIFICATIONS

INTERNAL

Martin & Angus Stand – Rectangle Banner




SPECIFICATIONS LEFT HAND SIDE	
MATERIAL	Corflute
LENGTH	46.5m
HEIGHT	0.58m

RIGHT HAND SIDE	
MATERIAL	Corflute
LENGTH	47.2m
HEIGHT	0.58m



INTERNAL

Sydney Royal Stand – Rectangle Banner



SPECIFICATIONS	
MATERIAL	Corflute
LENGTH	45m
HEIGHT	0.7m

VOM 3 TUNNEL SIGNAGE

INTERNAL

Overhead Signage



SPECIFICATIONS KEDDAR BANNER DIMENSIONS		
MATERIAL	PVC Banner, Keddar Edge	
WIDTH	9.08m	
HEIGHT	4.93m	



VOM 3 TUNNEL SIGNAGE

INTERNAL

Wall Banner



SPECIFICATIONS OVERALL DIMENSIONS		
MATERIAL	PVC Banner, Keddar Edge	
SIDE A	1.58m	
SIDE B	7.13m	
SIDE C	4.09m	

INTERNAL

Wall Banner



SPECIFICATIONS OVERALL DIMENSIONS		
MATERIAL	PVC Banner, Keddar Edge	
SIDE A	6m	
SIDE B	2.13m	
SIDE C	2.26m	




SCORE BOARD

EXTERNAL

Side Panels






SPECIFICATIONS OVERALL DIMENSIONS	
MATERIAL	Decal or similar
WIDTH	3.865m
HEIGHT	1.140m

INTERNAL

Bottom Panel





SPECIFICATIONS CENTRE		
WIDTH	2.03m	
HEIGHT	1.615m	
LEFT HAND SIDE		
WIDTH	11.54m	
HEIGHT	3.75m	
RIGHT HAND SIDE		
WIDTH	11.3m	
HEIGHT	3.755m	

DOOR		
WIDTH	0.66m	
HEIGHT	2m	



SYDNEY ROYAL STAND FOYERS

INTERNAL

Banners





SPECIFICATIONS TRACK WIDTH	
WIDTH	3m
SPECIFICATION BANNER DIMENS	

BANNER DIMENSIONS	
MATERIAL	PVC Banner
WIDTH	1.2m
HEIGHT	2.4m



SKYDECK EXTERNAL

Left Return



SPECIFICATIONS	
MATERIAL	3.5mm Di Bond Panel
WIDTH	3.375m
HEIGHT	0.602m

EXTERNAL

Left Return




SPECIFICATIONS	
MATERIAL	3.5mm Di Bond Panel
WIDTH	10.820m
HEIGHT	0.602m



SKYDECK

EXTERNAL

Right Return



SPECIFICATIONS	
MATERIAL	3.5mm Di Bond Panel
WIDTH	3.280m
HEIGHT	0.602m



CHARLEY ROOM

INTERNAL

Second Privacy Screen




SPECIFICATIONS OVERALL DIMENSIONS WIDTH 2.4m

WIDIN	2.4111
HEIGHT	2.55m

SPECIFICATIONS BANNER DIMENSIONS	
MATERIAL	PVC Banner
WIDTH	1.13m
HEIGHT	2.4m

INTERNAL

Bathroom Banners



SPECIFICATIONS OVERALL DIMENSIONS	
WIDTH	5.75m
HEIGHT	2.34m


SPECIFICATIONS BANNER DIMENSIONS	
MATERIAL	PVC Banner
WIDTH	0.93m
HEIGHT	2.28m



CHARLEY ROOM

INTERNAL

Hanging Panels



SPECIFICATIONS TRACK WIDTH	
WIDTH	2.4m
SPECIFICATIONS PANEL DIMENSIONS	
MATERIAI	PVC Banner



CHANGE ROOM 1

INTERNAL

Hanging Panels



SPECIFICATIONS TRACK WIDTH		
WIDTH	2m	
SPECIFICATIONS BANNER DIMENSIONS		
MATERIAL	Corflute	
WIDTH	2.4m	
HEIGHT	1.2m	









CHANGE ROOM 2

INTERNAL

Wall Banner - A



SPECIFICATIONS OVERALL DIMENSIONS	
MATERIAL	Corflute
LENGTH	3.6m
HEIGHT	1.16m

INTERNAL

Wall Banner - C



INTERNAL

Wall Banner - B

SPECIFICATIONS



OVERALL DIMENSIONS	
MATERIAL	Corflute
LENGTH	Top left 4.63m Top right 4.18m Bottom 9.39m
HEIGHT	Top 1.16m Bottom 1.19m

SPECIFICATIONS OVERALL DIMENSIONS

MATERIAL	Corflute
LENGTH	3.6m
HEIGHT	1.2m



CHANGE ROOM 2

INTERNAL

Wall Banner - D



SPECIFICATIONS OVERALL DIMENSIONS

MATERIAL	Corflute
LENGTH	3.75m
HEIGHT	1.16m

INTERNAL

Wall Banner - E

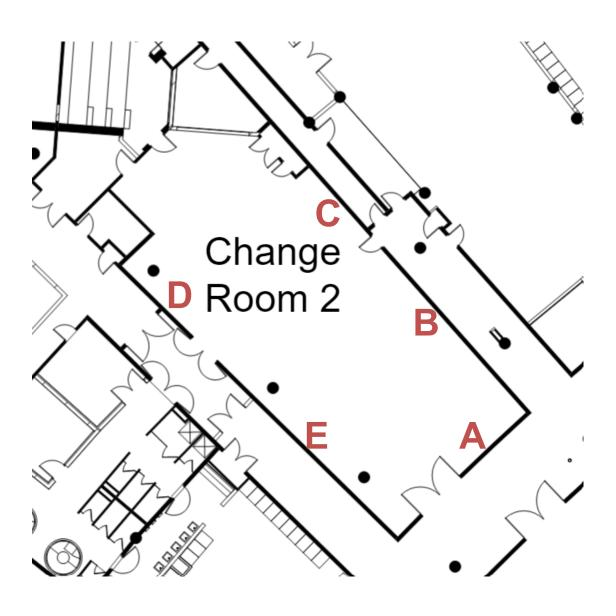


SPECIFICATIONS OVERALL DIMENSIONS

MATERIAL	Corflute
LENGTH	Top 9.7m Bottom 6.1m
HEIGHT	1.16m



CHANGE ROOM 2





STADIUM TICKET BOX

EXTERNAL

Window panels - top row only



SPECIFICATIONS PANEL DIMENSIONS	
MATERIAL	Decal
WIDTH	700mm
HEIGHT	510mm









SIGNAGE COMPENDIUM PRECINCT

EXTERNAL

Blade



SPECIFICATIONSMATERIAL3mm corfluteOVERALLH3500mm x W900mmFRONT1220 x 900mm x 2 panelsBACK1220 x 900mm x 2 panelsQTY15PRICE\$66.00 per sign

EXTERNAL Column – Medium Blade



SPECIFICATIONS	
3mm corflute	
H2870mm x W600mm	
910 x 590mm x 2 panels	
910 x 590mm x 2 panels	
10	
\$44.00 per sign	



SIGNAGE COMPENDIUM PRECINCT

EXTERNAL

Showground Banners



SPECIFICATIONS MATERIAL Woven Polyester (Ige/sml) LARGE H5.3m x W0.94m SMALL H2.98m x W0.89m PRICE POA

Refer to SOPA Signage Guidelines for further information

EXTERNAL

Two-window Ticket Booth



SPECIFICATIONS	
BETWEEN GLASS WINDOWS	H785mm x W450mm
ABOVE GLASS WINDOWS	H410mm x W1450mm




SIGNAGE COMPENDIUM PRECINCT

MAP

Flag pole locations









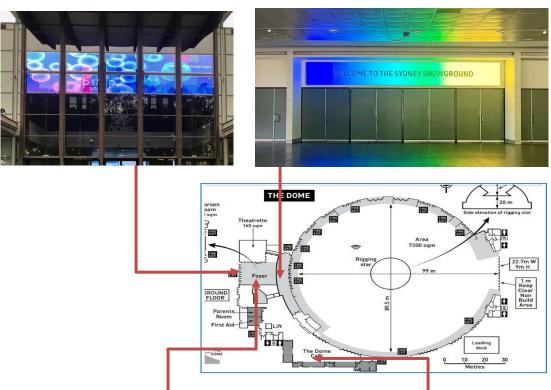
DIGITAL SIGNAGE

Extend Your Brand at your next Sydney Showground event


Sydney Showground have two prime locations where there is opportunity to display digital event signage or event branding; the exterior of the Dome entrance, and the interior Dome foyer.

Exterior Dome Entrance 3mm Transparent LED

Interior Dome Foyer 2mm LED



Dome Foyer



Dome Cafe





DIGITAL SIGNAGE

Introducing Sydney Showground Digital Screens. What a great way to extend your brand during your expo, or a great addition to your sponsorship suite (you can on-sell the screens to your customers or provide them as a value add).

Screen Locations

- Dome Foyer side wall 100% of time
- Dome entry doors 100% of time
- Dome Foyer pillars 100% of time
- Dome Café screens 50% of time
- (eg 30 seconds in every minute or 3 x 10 second blocks)
- All other screens 10 seconds or 16%+ of time
- 20 screens in total across the Dome and Halls.

Speak to your Account Manager or Event Representative for more details on how our digital signage solution can add value to your event.

Costs:

screen)

Interior Cafe screens	\$500
Dome Foyer pillar screens	\$500
Dome Foyer wall Screen	\$350
Interior Dome Foyer LED	\$500
Exterior Dome Entrance LED	\$1000
Dome Foyer Screen Package	\$1000
TINCILINES 4 DILIAR SCREENS SIDE WALL	i and interior i Fi

All pricing is based per event.

Specifications – Dome Foyer & Cafes

Images

Portrait – JPEG, 1080x1920, 72dpi, RGB Landscape – JPEG, 1920x1080, 72dpi, RGB

Animation Flash - .swf

Movie

Windows Media Video - .wmv Portrait 1080x1920, 25fps, 8000 bits Landscape 1920x1080, 25fps, 8000 bits

Screen Zoning

When screen zoning is required – multiple playlists or media files on each screen, the area of 1920x1080 or 1080x1920 can be divided to whatever is required.

The media files associated to those zones should be created in the same aspect ratio as the area zoned.

For example: If you have a landscape screen with two zones, split down the middle, the resolution of each zone would be 960x1080.



DIGITAL SIGNAGE

The Dome Digital Signage – Technical Specifications

Exterior Dome LED Entrance

3mm Pitch, Transparent LED



10 x Individual Panels

Individual panel pixel size - 504 W x 256 H Overall pixel size - 2520 W x 512 H Black/ dark gradient colours create the transparent effect eg. 100% black = 100% transparent

1	2	3	4	5
6	7	8	9	10

FILE	
VIDEO	.MP4 (H264) .AVI
STATIC	.JPEG .GIF .BMP .PNG

- Other file types may be possible, or may have to be converted to one of the above files types.
 Additional charges may be incurred.
- A sample file must be submitted 14 days before tenancy for testing purposes, and the final files 7 days before event commences.
- Should you not wish to utilise the Dome screens, Sydney Showground will display safety and venue messaging.



SIGNAGE COMPENDIUM DIGITAL SIGNAGE

The Dome Digital Signage – Technical Specifications

Interior Dome LED Entrance

Overall pixel size - 3456 W x 384 H



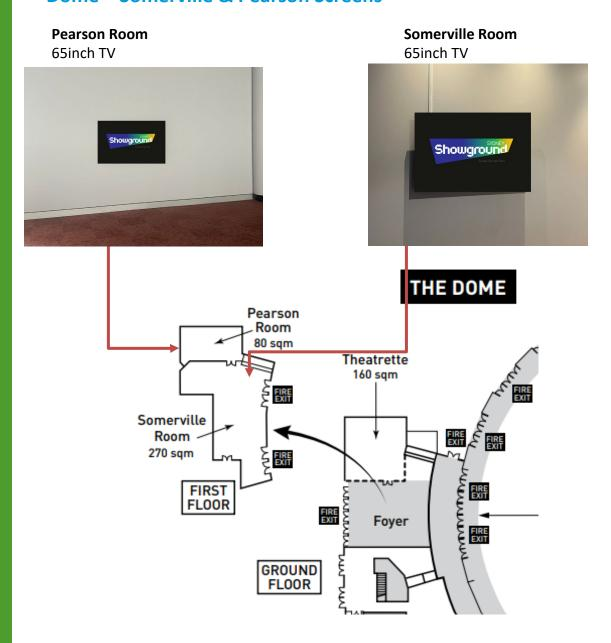
FILE	
VIDEO	.MP4 (H264) .AVI
STATIC	.JPEG .GIF .BMP .PNG

- Other file types may be possible, or may have to be converted to one of the above files types.
 Additional charges may be incurred.
- A sample file must be submitted 14 days before tenancy for testing purposes, and the final files 7 days before event commences.
- Should you not wish to utilise the Dome screens, Sydney Showground will display safety and venue messaging.



DIGITAL SIGNAGE

Dome - Somerville & Pearson Screens





SIGNAGE COMPENDIUM DIGITAL SIGNAGE

Dome - Somerville & Pearson Screens

Screen Locations

 Somerville & Pearson screens 100% of time, useful for presentations

Speak to your Account Manager or Event Representative for more details on how our digital signage solution can add value to your event.

Costs:

Somerville \$200 Pearson \$200

All pricing is based per event.

Specifications – Dome Foyer & Cafes

Images

Landscape - JPEG, 1920x1080, 72dpi, RGB

Animation

Flash - .swf

Movie

Windows Media Video - .wmv Portrait 1080x1920, 25fps, 8000 bits Landscape 1920x1080, 25fps, 8000 bits

ClickShare Technology

As part of the new digital signage system we have included 'Clickshare' on a number of monitors that enables wireless presentation to be undertaken direct from a laptop.

Each relevant monitor has a dongle plugged into a base station connected to the monitor which can be removed from the base station and inserted directly into a laptop that has a USB C port. Simply wait for it to 'pair' and off you go.

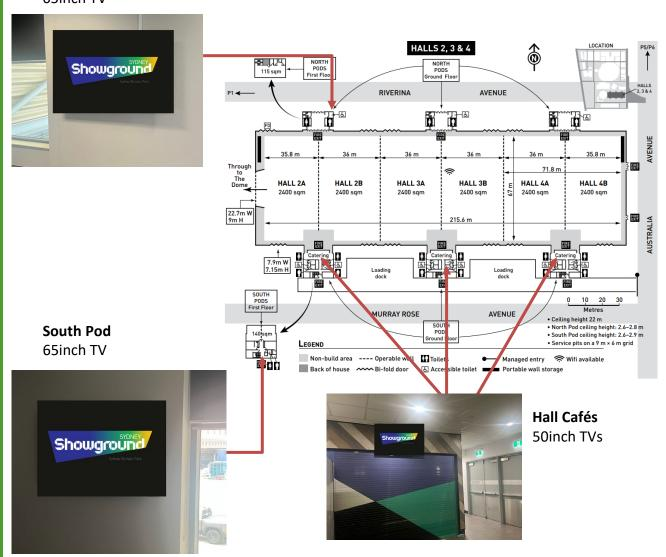
Any dongles damaged or lost will incur a replacement fee.



DIGITAL SIGNAGE

Halls 2 - 4 Screens

North Pod 65inch TV





SIGNAGE COMPENDIUM DIGITAL SIGNAGE

Halls 2 - 4 Screens

Screen Locations

- Hall Café screens 50% of time
- (eg 30 seconds in every minute or 3 x 10 second blocks)
- North & South Pods 100% of time, useful for presentations

Speak to your Account Manager or Event Representative for more details on how our digital signage solution can add value to your event.

Costs:

Pod screens \$200 Hall Café Screens (3 per cafe) \$500

All pricing is based per event.

Specifications – Dome Foyer & Cafes

Images

Landscape – JPEG, 1920x1080, 72dpi, RGB

Animation

Flash - .swf

Movie

Windows Media Video - .wmv Portrait 1080x1920, 25fps, 8000 bits Landscape 1920x1080, 25fps, 8000 bits

ClickShare Technology

As part of the new digital signage system we have included 'Clickshare' on a number of monitors that enables wireless presentation to be undertaken direct from a laptop.

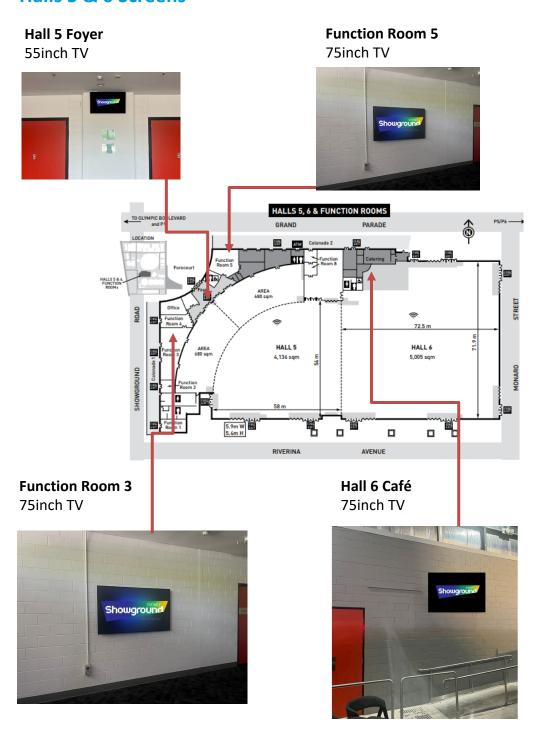
Each relevant monitor has a dongle plugged into a base station connected to the monitor which can be removed from the base station and inserted directly into a laptop that has a USB C port. Simply wait for it to 'pair' and off you go.

Any dongles damaged or lost will incur a replacement fee.



DIGITAL SIGNAGE

Halls 5 & 6 Screens





SIGNAGE COMPENDIUM DIGITAL SIGNAGE

Halls 5 & 6 Screens

Screen Locations

- Hall 5 Foyer 100% of time
- Hall 6 Café screens 50% of time
- (eg 30 seconds in every minute or 3 x 10 second blocks)
- Function Rooms 3 & 5 100% of time, useful for presentations

Speak to your Account Manager or Event Representative for more details on how our digital signage solution can add value to your event.

Costs:

Hall 5 Foyer screen	\$200
Function Room screens	\$200
Hall 6 Café Screen	\$250

All pricing is based per event.

Specifications – Dome Foyer & Cafes

Images

Landscape - JPEG, 1920x1080, 72dpi, RGB

Animation

Flash - .swf

Movie

Windows Media Video - .wmv Portrait 1080x1920, 25fps, 8000 bits Landscape 1920x1080, 25fps, 8000 bits

ClickShare Technology

As part of the new digital signage system we have included 'Clickshare' on a number of monitors that enables wireless presentation to be undertaken direct from a laptop.

Each relevant monitor has a dongle plugged into a base station connected to the monitor which can be removed from the base station and inserted directly into a laptop that has a USB C port. Simply wait for it to 'pair' and off you go.

Any dongles damaged or lost will incur a replacement fee.



DIGITAL SIGNAGE

Mobile LED Screen

If you'd like to enhance your marketing campaign with some affordable outdoor advertising, this new portable digital screen could be just what you're after.

Costs: \$1000 per day \$2000 per week

KEY FEATURES

- 6mm pixel LED 9 providing a sharp clear image –ensuring your message is easy to read
- Built in video processor allowing playback through USB - simply plug in your USB and away it goes.(Also has DVI or HDMI input for ease of use)
- 100 watts PA system with external speakers – get your message out loud and clear





SPECIAL CONDITIONS

- Bookings are on a first in first served basis
- If already pre-booked, and the organisation who has booked it agrees, the screen can be shared on a 50/50 rotational basis between two customers at 50% of the cost per customer
- On board DVD Player play your promotional video for even more impact
- On board digital set top box allowing free to air Digital TV reception
- Silent generator for position anywhere on site (or plug in where available)
- PowerPoint format only
- On the occasion that the mobile digital sign is needed to direct visitors to an event this 'Directional Signage' will take priority over 'Marketing Promotion' use (directional signage use is FOC and at the discretion of the venue depending on event loads and requirements)



SIGNAGE COMPENDIUM DIGITAL SIGNAGE

Stadium Level 2 Parapet

Video





VIDEO	
PIXEL DIMENSIONS	1040 x 72px 720 x 72px
ANIMATION DURATION	30 seconds
FRAMES PER SECOND	30 (FPS) Use the whole stage as there is no safe zone

We recommend using video versus static images. The movement/animation in video provides a higher impact and engagement with fans.







SIGNAGE REQUIREMENTS

Sydney Showground Minimum Requirements for Signage

- **1. Minimum Manufacturing Requirements** The minimum manufacturing requirements are:
- I. Load:
- a. Top pocket or eyelets 14kg per lineal metre of the width plus the weight of banner.
- Bottom pocket 14kg per lineal metre of the width of the banner.
- II. Pockets to be hot air welded and stitched.
- III. Eyelets to be reinforced (webbing affixed).

Please ensure that all manufacturers undertaking Sydney Showground work through you are made aware of these minimum manufacturing requirements and provide a Quality Assurance Statement from the supplier/manufacture stating that any newly produced signage meets or exceeds the standards outlined within the minimum manufacturing requirements and therefore is fit for purpose.

2. Minimum Rigging and De-Rigging Requirements

Any banner requiring hanging at a height above 2.4m must be rigged by the Sydney Showground authorised rigger.

Sydney Showground has a large rigging capacity within the Exhibition Halls & Secondary Pavilions; detailed plans are available on request. Rigging plans must be submitted to the Sydney Showground to review two weeks prior to the licence period commencing.

Rigging within Sydney Showground's secondary pavilions must be signed off by a certified structural engineer.

3. Minimum Installation Requirements

At all times the presentation standards of the Sydney Showground along with best practise installation methods are to be upheld.

The Sydney Showground does not permit the sticking, posting, hanging or attaching of any signage, notices, banners or advertisements on ceilings, floors, walls, walkways, railings, fences or any property belonging to the Sydney Showground without prior written approval. Any fixing items used must not damage Sydney Showground property. The cost of repair due to damage sustained from the use of nonapproved fixing agents will be borne by the Signage Installation company. Any damage caused will be charged back to the licensee.

Should a sign be affixed to a temporary structure or frame, the structure or frame must abide by the New South Wales, State Legislative Requirements as set out in the "State Environmental Planning Policy (Temporary Structures and Places of Public Entertainment) Amendment (Temporary Structures)— 2009" and be signed off by a certified structural engineer supplied by the Contractor responsible for the installation of the sign. Upon approval, an engineer's certificate must be provided to the Sydney Showground Signage Coordinator.

Site Wide Signage

Sydney Showground will seek permission on the licensee's behalf for any signage placed outside the Sydney Showground site from the local authority. This includes signage or banners placed on any fenceline that faces a roadway.

Promotional Signage

Promotional signage may be displayed only within the licensee's immediate licensed area. Permission and approval of all promotional signage is required prior to being displayed. Signage on site takes into consideration ALL events that are operational at any one time. The decision on how signage space is allocated is at the discretion of Sydney Showground.



SIGNAGE COMPENDIUM SIGNAGE REQUIREMENTS

Naming

Naming Protocol

The correct naming of the venue is: Sydney Showground at Sydney Olympic Park

Sydney Showground is the venue and Sydney Olympic Park is the suburb. Under no circumstances are the words 'Homebush' or 'Homebush Bay' to be used on any print or digital signage or other marketing collateral including TV commercials and radio announcements.

Correct naming will ensure that your customers know exactly where to find the venue and your event. Use of incorrect suburb names can lead to confusion including customers getting off at the wrong train station or driving to the wrong suburb.

Please ensure final proof of signage is sent to your Event Planner prior to printing.



